

# **CENTRIFUGAL PUMPS**

2021 |



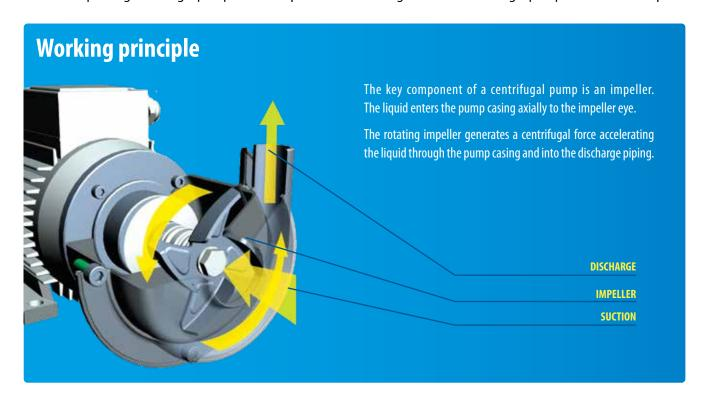
# **Centrifugal Pumps**

### versatile solution for various industries

Tapflo Centrifugal pumps are some of the most versatile pumps on the market today. They can be used in a variety of installations in numerous applications. Thanks to the simple operating principle, with a compact and reliable design the pump range has a very wide spectrum of applications – from transfer of food products to pumping chemicals.

Tapflo centrifugal pumps range:

CTX high performance centrifugal pumps
 CTV vertical centrifugal pumps
 CTV vertical centrifugal pumps
 CTP plastic mechanically sealed centrifugal pumps
 CTS self-priming centrifugal pumps
 CTM magnetic drive centrifugal pumps
 D. 18
 CTP plastic mechanically sealed centrifugal pumps
 CTM magnetic drive centrifugal pumps
 D. 24



### **Impeller types**

Centrifugal pumps from Tapflo are available with all major types of impellers: closed, semi-open and open.

#### **Closed impeller**


- designed for clean liquids, without impurities
- high efficiency

#### Semi-open impeller

- designed for liquids with slight impurities
- efficiency almost as good as closed impeller

#### **Open impeller**

designed for liquids with solid particles



# Wide range of applications




















Transfer of water and solvent based paints, ink, varnish, glue, adhesives.



# **CTX** High Performance Centrifugal Pumps

## the premium pump series from Tapflo with superior performance

Thanks to the robust construction and a compact and reliable design, CTX pumps assure long term failure-free operation thus short downtimes.

CTX pumps are available in hygienic and industrial execution.

### **CTX H** - hygienic execution

- wetted parts electropolished to Ra<0.8 μm as standard (Ra<0.5 μm on request)</p>
- external surfaces glass blasted to Ra<3.2 μm
  </p>
- single and double mechanical seals and elastomers FDA and EC1935 approved
- hygienic connections with DIN 11851 as standard

#### **CTX I -** industrial execution

- wetted parts and external surfaces glass blasted to Ra<3.2 μm as standard</p>
- industrial connections with EN1092-1 flange as standard



EN 10204



Certificates may vary depending on material execution of particular product.



✓ High efficiency

Hygienic & Industrial execution

Single or double mechanical seal

Low noise, low vibration

Adjusted (trimmed) impeller

Robust construction, easy maintenance, less downtime

✓ Modular design concept

Low NPSHr

### **Open impeller**

CTX series pumps have **robust**, **high efficiency** and **low NPSH design** open impellers.

The adjustment of CTX pumps performance to concrete duty points or ranges could be done by **impellers trimming** at constant speeds or by pump speed adjustment at constant impeller diameters.

CTX range open impellers are easily cleanable and suitable for pumping liquids also with **suspended solids**.



# **Designed for quality performance**

#### Hygienic mechanical seal arrangement

#### Single mechanical seal

The seal spring is not in contact with the medium what makes seal wetted area fully cleanable.



#### **Double mechanical seal**

The seal is applied:

- when the fluid and its vapors are hazardous to the operator or environment, and must be contained
- when aggressive media are used at high pressures or temperatures
- for many polymerizing, crystalizing media.

Seal in back-to-back arrangement is installed in separate chamber.





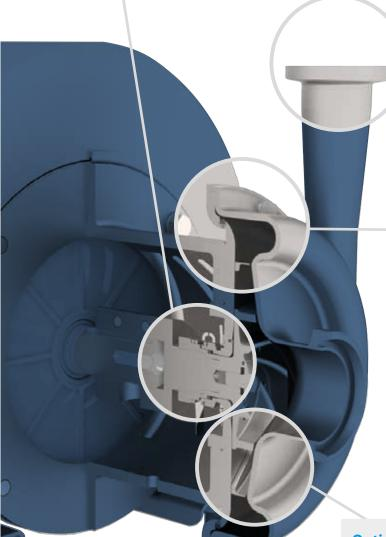
#### **Variety of connections**

CTX H Hygienic execution - DIN 11851, DIN 32676 and other (on request).

CTX I Industrial execution - flanged connections according to EN 1092-1 type11, ANSI 150 Lbs. Other connection types on request.







#### Casing available in Ra<0.5

>> Hygienic CTX H wetted parts electropolished to Ra<0.8 μm as standard (Ra<0.5 μm on request), external surfaces glass blasted to Ra<3.2 μm.



>> Industrial CTX I glass blasted Ra<3.2 µm of the wetted parts and the external surfaces.



Optimized casing and impeller design for an outstanding performance

The shapes of the chamber and the impeller are an outcome of an advanced multivariate analysis and numerous performance tests.

Both these elements were designed and optimized to deliver the most efficient working parameters.

# **CTX H-** hygienic series

#### Materials, data and limits

Casing	AISI 316L stainless steel wetted parts: electropolished to Ra<0.8 μm
Impeller	Stainless steel AISI 316L electropolished to Ra<0.8 $\mu m$
Mechanical seal	Single, SiC/carbon (std) or SiC/SiC, FDA approved Double, SiC/carbon (std) or SiC/SiC, FDA approved
O-rings	EPDM, FKM, NBR (all FDA approved)
Motor*	IEC standard, 3-phase, 2-pole, IP55
Pressure rating @ 20°C	PN10 – CTX 40-165, CTX 50-145, CTX 50-200, CTX 65-175 PN16 – CTX 65-230, CTX 65-240, CTX 80-205, CTX 80-212, CTX 80-260, CTX 100-230
Liquid temp.	-10 °C +120 °C (140 °C for short periods during SiP)
Ambient temp.	-20 °C +40 °C
Viscosity	max ~150 cSt

<sup>\*</sup>other motor options available on request



#### **Connection dimensions**

Model	DIN 1 threac			32676 mp		3017 mp	SMS 114	5 thread	RJT tl	hread
	Inlet	Outlet	Inlet	Outlet	Inlet	Outlet	Inlet	Outlet	Inlet	Outlet
CTX 40-165	DN40	DN32	DN40	DN32	38	33.7	38	32	1 ½"	1 1/4"
CTX 50-145	DN50	DN40	DN50	DN40	51	38	51	38	2"	1 ½"
CTX 50-200	DN50	DN40	DN50	DN40	51	38	51	38	2"	1 ½"
CTX 65-175	DN65	DN50	DN65	DN50	63.5	51	63.5	51	2 1/2"	2"
CTX 65-230	DN65	DN50	DN65	DN50	63.5	51	63.5	51	2 1/2"	2"
CTX 65-240	DN65	DN40	DN65	DN40	63.5	38	63.5	38	2 1/2"	1 ½"
CTX 80-205	DN80	DN50	DN80	DN50	76.1	51	76	51	3″	2"
CTX 80-212	DN80	DN65	DN80	DN65	76.1	63.5	76	63.5	3″	2 1/2"
CTX 80-260	DN80	DN65	DN80	DN65	76.1	63.5	76	63.5	3″	2 1/2"
CTX 100-230	DN100	DN80	DN100	DN80	101.6	76.1	101.6	76	4"	3"

#### **Options and special executions**



#### **Built-on inverter**

This is easiest and most flexible way of changing pump working parameters. In addition, the pump and motor are protected from overloading and a soft-start function is included.



#### Adjustable feet

The solution allows **easy cleaning** of the surface underneath the pump. It can also prove useful when there is a need to move the pump to a different location.



#### **Hygienic connections**

The hygienic CTX H pumps are equipped with a wide range of connections such as: DIN 11851, DIN 32676, SMS3017, SMS 1145, RJT and other.



#### **Hygienic shroud**

The hygienic motor shroud in AISI 304L **protects the motor against flooding**, deposition of dirt, from spraying water during pump cleaning procedure.

# **CTX I-** industrial series

#### Materials, data and limits

Casing	AISI 316L stainless steel glass blasted to Ra<3.2 $\mu m$
Impeller	AISI 316L stainless steel glass blasted to Ra<3.2 $\mu m$
Mechanical seal	Single, SiC/carbon (std) or SiC/SiC, FDA approved Double, SiC/carbon (std) or SiC/SiC, FDA approved
O-rings	EPDM, FKM, NBR (all FDA approved)
Motor*	IEC standard, 3-phase, 2-pole, IP55
Pressure rating @ 20°C	PN10 – CTX 40-165, CTX 50-145, CTX 50-200, CTX 65-175 PN16 – CTX 65-230, CTX 65-240, CTX 80-205, CTX 80-212, CTX 80-260, CTX 100-230
Liquid temp.	-10 °C +120 °C (140 °C for short periods during SiP)
Ambient temp.	-20 °C +40 °C
Viscosity	max ~150 cSt

<sup>\*</sup>other motor options available on request



#### **Connection dimensions**

Model	BSPT male thread		EN1092-1 f	lange (std.)	ANSI 150 Lbs flange		
Model	Inlet	Outlet	Inlet	Outlet	Inlet	Outlet	
CTX 40-165	1 ½"	1 1/4"	DN40	DN32	1 ½"	1 1/4"	
CTX 50-145	2"	1 ½"	DN50	DN40	2"	1 1/2"	
CTX 50-200	2"	1 1/2"	DN50	DN40	2"	1 1/2"	
CTX 65-175	2 1/2"	2"	DN65	DN50	2 1/2"	2"	
CTX 65-230	2 1/2"	2"	DN65	DN50	2 1/2"	2"	
CTX 65-240	2 1/2"	1 1/2"	DN65	DN40	2 1/2"	1 1/2"	
CTX 80-205	3"	2"	DN80	DN50	3"	2"	
CTX 80-212	3"	2 1/2"	DN80	DN65	3"	2 1/2"	
CTX 80-260	3"	2 1/2"	DN80	DN65	3"	2 1/2"	
CTX 100-230	4"	3"	DN100	DN80	4"	3"	

#### **Options and special executions**



#### **Built-on inverter**

This is easiest and most flexible way of changing pump working parameters. In addition, the pump and motor are protected from overloading and a soft-start function is included.



#### Adjustable feet

The solution allows **easy cleaning** of the surface underneath the pump. It can also prove useful when there is a need to move the pump to a different location.



#### **Industrial flanged connections**

The industrial CTX I pumps are equipped with connections according to **EN 1092-1 type11, ANSI 150 Lbs.** Other connection types on request

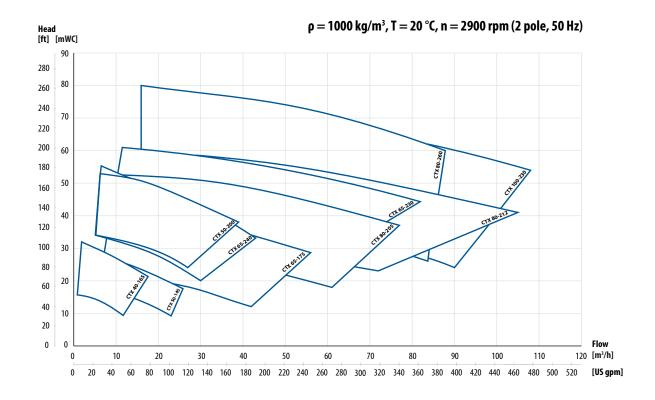


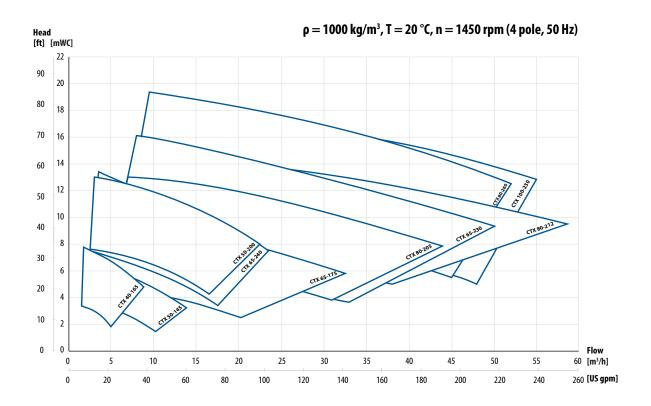
#### **Mounting brackets**

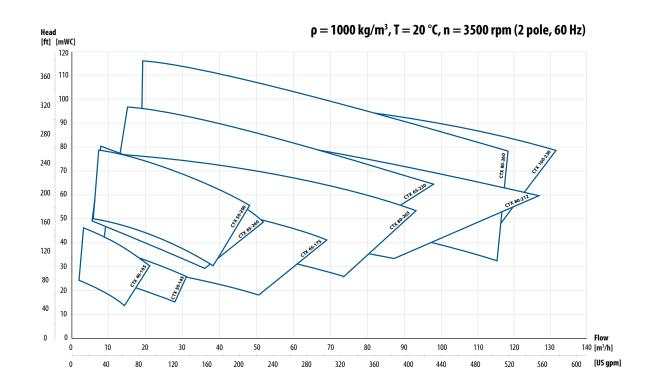
Complete pump unit may be assembled on a baseplate which can be firmly, permanently fixed to the foundation

#### **Performance curves**

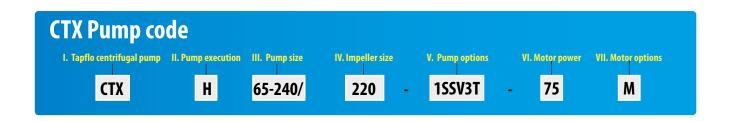
The performance curves are based on water.







2-pole motor	40-165	50-145	50-200	65-175	65-230	65-240	80-208	80-212	80-260	100-230
<b>Motor power [kW]</b> 1.5; 2.2; 3; 4; 5.5; 7.5		3; 4; 5.5; 7.5;	11; 15; 18.5	5.5; 7.5; 11; 15; 18.5; 22; 30; 37; 45						
4-pole motor	40-165	50-145	50-200	65-175	65-230	65-240	80-208	80-212	80-260	100-230
Motor power [kW]	1	.5	2.2	2			5	.5		



# CTI & CTH Centrifugal Pumps

### meet the demands of various modern industries

The CT pumps are open or semi-open impeller single stage centrifugal pumps. They are manufactured in high finish and mechanically strong material - AISI 316L stainless steel.

CT pumps are available in hygienic and industrial execution.

### **CTH** - hygienic execution

- >> pump casing and wetted parts electropolished to Ra<0,8 µm
- intended for hygienic duties in food, beverage and pharmaceutical industries, where cleanability is an important factor
- mechanical seals and elastomers FDA and EC1935 approved
- >> hygienic connections with DIN 11851 as standard

#### **CTI** - industrial execution

- >>> pump casing (both external and wetted parts) glass blasted to Ra<1,6 µm
- a variety of connection types, mechanical seal options and other executions are available to satisfy most of industrial duties
- as standard BSPT thread connection or with flanged connections according to EN 1092-1 or ANSI 150 Lbs



EN 10204









Certificates may vary depending on material execution of particular product.



#### **Features**

 $\checkmark$ 

Simple and compact design

 $\checkmark$ 


Low maintenance cost



Open impeller



High grade materials





Multiple options



Solids handling



Wide range of applications

### Big choice of sealing solutions

To suit most type of liquids the CTI & CTH pump range features top brand mechanical seals in a variety of materials:

- >> ceramics / carbon.
- >> carbon / SiC
- >> SiC / SiC

and elastomer parts made of EPDM (standard), FKM, FFKM, FEP / silicon or NBR.



# **CTH** - hygienic series

#### Materials, data and limits

Casing	AISI 316L stainless steel electropolished to Ra<0.8 $\mu m$
Impeller	AISI 316L stainless steel electropolished to Ra<0.8 µm
Mechanical seal	Single ceramic/carbon (standard), SiC/SiC or SiC/carbon
O-rings	EPDM, FKM, FFKM, NBR, FEP compliant with FDA and EC 1935/2004 directive requirements
Motor*	IEC standard, 3-phase, 2-pole, IP55
Max pressure	10 bar (PN10)
Temperature	max 90 °C, max 180 °C for long coupled version
Viscosity	max ~200 cSt
Particles	max diameter is Ø 6 mm (with standard open impeller), bigger if soft particles

<sup>\*</sup>other motor options available on request



#### **Connection dimensions**

Model		51 thread dard)		32676 mp	ISO 285	2 clamp	SMS 114	5 thread	RJT tl	hread
	Inlet	Outlet	Inlet	Outlet	Inlet	Outlet	Inlet	Outlet	Inlet	Outlet
CTI A	25	25	25	20	25	21.3	38	25	1 ½"	1"
CTI B	40	32	40	25	38	25	51	38	1 ½"	1 ½"
CTI C	40	40	40	40	38	38	51	38	3 "	3"
CTI D	65	50	65	50	70	51	63	51	3"	2"
CTI E	65	50	65	50	70	51	63	51	3"	2"

#### **Options and special executions**



#### **Hygienic shroud**

The hygienic motor shroud in polished AISI 304L protects the motor from spraying water during pump cleaning procedure.



#### **Buffer fluid system**

A great option when the product tends to solidify or crystalize. An oil reservoir is connected to the mechanical seal chamber.



#### Long coupled execution

The perfect solution when pumping hot products like edible oil. Complete pump unit mounted on baseplate, with coupling and cover.



#### **Casing drainage**

Draining plug with variety of connection types, **allow to empty the pump** at the end of the process.



#### **Heating jacket**

Great **protection for the mechanical seal** in cases where product solidification is likely.

The heating jacket is also **used when the pumped product has to maintain a specific temperature**, high or low. A heating or cooling medium is continuously circulated in the jacket.



#### Adjustable feet

The solution allows **easy cleaning** of the surface underneath the pump. It can also prove useful when there is a need to move the pump to a different location.

# **CTI** - industrial series

#### Materials, data and limits

Casing	AISI 316L stainless steel glass blasted to Ra<1,6 $\mu m$						
Impeller	AISI 316L stainless steel electropolished						
Mechanical seal	Single ceramic/carbon (standard), SiC/SiC or SiC/carbon						
O-rings	EPDM (standard), FKM, FFKM, FEP/silicone or NBR						
Motor*	IEC standard, 3-phase, 2-pole, IP55						
Max pressure	10 bar (PN10)						
Temperature	max 90 °C, max 180 °C for long coupled version						
Viscosity	max ~200 cSt						
Particles	max diameter is Ø 6 mm (with standard open impeller), bigger if soft particles						

<sup>\*</sup>other motor options available on request



#### **Connection dimensions**

Model	BSPT male thread (standard)		EN 1	092-1	ANSI 150 Lbs flange		
	Inlet	Outlet	Inlet	Outlet	Inlet	Outlet	
CTH A	1"	3/4"	DN25	DN 20	1"	3/4"	
СТН В	1 ½"	1"	DN40	DN25	1 ½"	1"	
CTH C	1 ½"	1 ½"	DN40	DN40	1 ½"	1 ½"	
CTH D	2 ½"	2"	DN65	DN50	2 ½"	2"	
CTH E	2 ½"	2"	DN65	DN50	2 ½"	2"	

#### **Options and special executions**



#### Flushed seal

Ideal when abrasive or sticky particles are present. System where a small amount of the pumped product is recirculated from the discharge side to the seal chamber through a strainer, will protect the mechanical seal and seal chamber from excessive wear.



#### **Buffer fluid system**

A great option when the product tends to solidify or crystalize. An oil reservoir is connected to the mechanical seal chamber.



#### Long coupled execution

The perfect solution when pumping hot products like oil or paraffin wax at temperatures **up to 180 °C**. Complete pump unit mounted on baseplate, with coupling and cover.



#### **Casing drainage**

The drain connection at the bottom of the pump casing allows to fully drain the pumped liquid from the casing.



#### Flanged connections

The CTI pump can be supplied with a standard BSPT thread connection or with flanged connections according to EN 1092-1 or ANSI 150 Lbs.

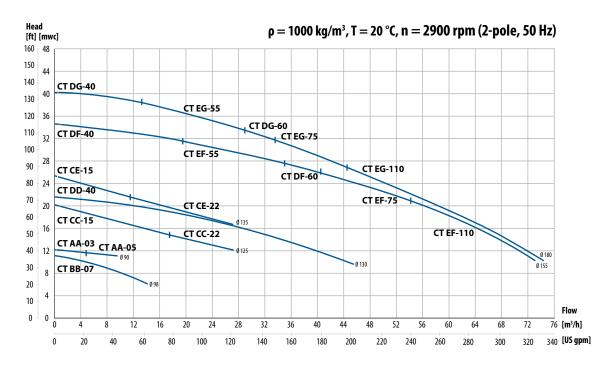


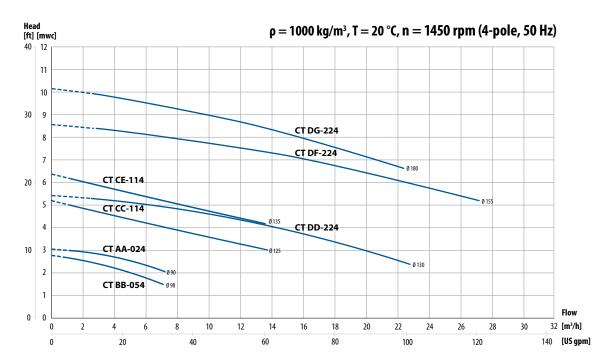
#### **Mounting brackets**

Complete pump unit may be assembled on a baseplate which can be firmly, permanently fixed to the foundation.

#### **Performance curves**

The performance curves are based on water.





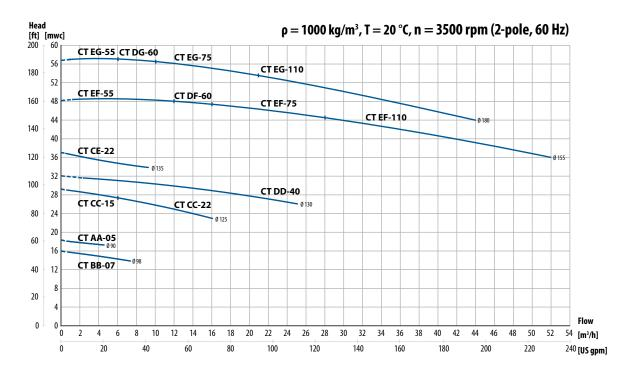
2-pole motor	AA-03	AA-05	BB-07	CC-15	CC-22 CE-22	DD-40 DF-40	DF-60 DG-60	EF-55 EG-55	EF-75 EG-75	EG-110 EF-110
Motor power [kW]	0.37	0.55	0.75	1.5	2.2	4.0	6.0	5.5	7.5	11*
IEC motor size	71	71	80	90	90	112	112	132	132	160

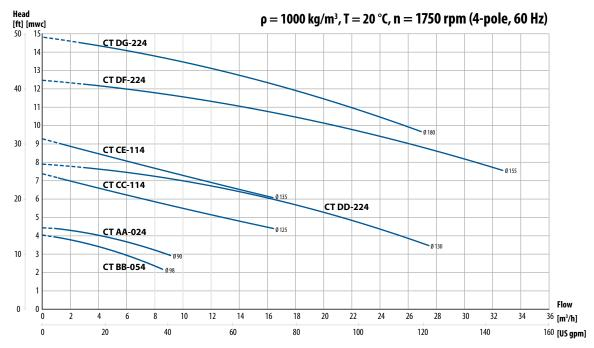
<sup>\*</sup> Long coupled execution

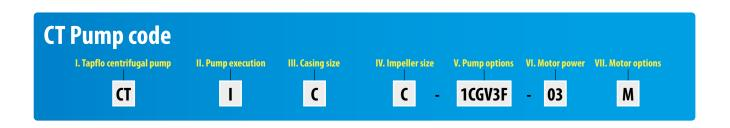
4-pole motor	AA-024	BB-054	CC-114; E-114	DD-224; DF-224; DG-224
Motor power [kW]	0.25	0.55	1.1	2.2
IEC motor size	71	80	90	100

#### **Performance curves**

The performance curves are based on water.







# **CTS** Self-priming Centrifugal Pumps

# perfectly complement the series of centrifugal pumps

The CTS are open impeller self-priming centrifugal pumps, manufactured from AISI 316L stainless steel. They are capable of creating up to 4,5 m of suction lift. The CTS series maintains all the benefits and strengths of the standard CT pumps. CTS pumps are available in hygienic and industrial execution.

### **CTS H** - hygienic execution

- » surfaces electropolished to Ra<0.8 μm
- meet the demands of food and sanitary applications (high finish, mechanical strength)
- mechanical seals and elastomers FDA and EC1935 approved
- >> hygienic connections with DIN 11851 as standard

#### **CTS I** - industrial execution

- a reliable choice for industrial applications (mechanical strength and AISI 316L chemical resistance)
- as standard BSPT thread connection or with flanged connections according to EN 1092-1 or ANSI 150 Lbs



EN 10204















Self-priming



Easy installation and maintenance

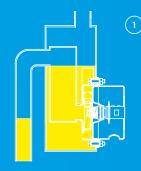


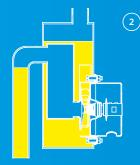
Ideal for highly aerated liquids

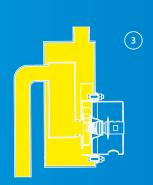


Simple and compact design

# **Working principle**







- (1) In order for the priming action to be achieved, the pump casing has to be filled with liquid to a level above the impeller.
- (2) When the pump starts its operation, it is slowly sucking out the air from the suction line thus creating negative pressure and lifting the product. The air is mixed with the liquid in the pump casing.
- (3) In order to achieve the self-priming capability the shut off/regulation valve on the discharge side must be opened. The air escapes the casing through the discharge line while the liquid returns to the impeller as it has a higher specific gravity than the liquid/air mixture.

  This process continues until the suction line is completely free of air and the pump can operate as a standard centrifugal pump



# **CTS H** - hygienic series

#### Materials, data and limits

Casing	AISI 316L stainless steel electropolished to Ra<0.8 $\mu m$
Impeller	AISI 316L stainless steel electropolished to Ra<0.8 $\mu m$
Mechanical seal	Single ceramic/carbon (standard), SiC/SiC or SiC/carbon
O-rings	EPDM FDA (standard), FEP/silicone FDA, FKM FDA, FFKM FDA or NBR FDA
Motor*	IEC standard, 3-phase, 2-pole, IP55
Pressure rating	PN2,5 (CTS C) at 20 °C; PN4 (CTS D,E) at 20 °C
Temperature	max 90 °C
Viscosity	max ~200 cSt
Particles	max diameter is $\emptyset$ 6 mm (with standard open impeller), bigger if soft particles

<sup>\*</sup>other motor options available on request

#### **Connection dimensions**

Model	DIN 1 male t	DIN 11851	
	Inlet	Outlet	Drain
CTS H C	DN40	DN40	DN15
CTS H D	DN65	DN50	DN15
CTS H E	DN65	DN50	DN15



# **CTS I** - industrial series

#### Materials, data and limits

Casing	AISI 316L stainless steel
Impeller	AISI 316L stainless steel
Mechanical seal	Single ceramic/carbon (standard), SiC/SiC or SiC/carbon
O-rings	EPDM (standard), FKM, FFKM, FEP/silicone or NBR
Motor*	IEC standard, 3-phase, 2-pole, IP55
Pressure rating	PN2,5 (CTS C) at 20 °C; PN4 (CTS D,E) at 20 °C
Temperature	max 90 °C
Viscosity	max ~200 cSt
Particles	max diameter is $\emptyset$ 6 mm (with standard open impeller), bigger if soft particles

<sup>\*</sup>other motor options available on request

#### **Connection dimensions**

Model	BSPT male thr	BSPP (G) female thread		
	Inlet	Outlet	Drain	
CTS I C	1 ½"	1 ½"	3/8"	
CTS I D	2 ½"	2"	3/8"	
CTS I E	2 ½"	2"	3/8"	



#### **Options and special executions**



#### Hygienic shroud (CTS H)

The hygienic motor shroud in polished AISI 304L, protects the motor from spraying water during pump cleaning procedure.



#### Buffer fluid system (CTS H, CTS I)

A great option when the product tends to solidify or crystalize. An oil reservoir is connected to the mechanical seal chamber.



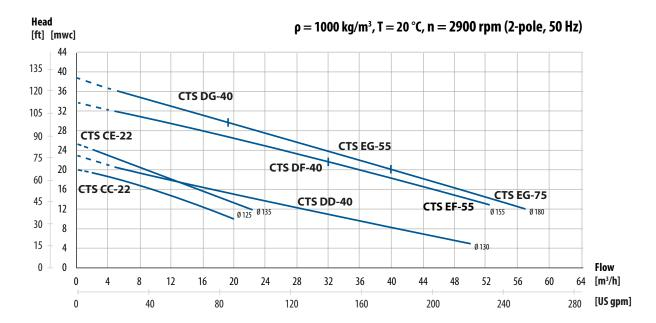
#### Quench (CTS H, CTS I)

This option is similar to the lubricated seal option and is **recommended when there is a potential risk of dry running**, or where the product **tends to solidify or crystallize when in contact with air**.

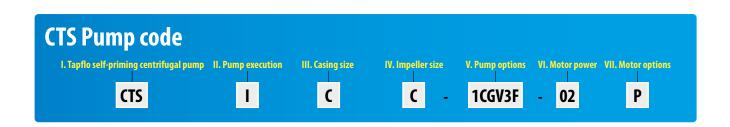
There is however an added value to this option, as circulating quench liquid removes heat from the mechanical seal.

#### **Performance curves**

The performance curves are based on water.



2-pole motor	CC-22; CE-22	DD-40; DF-40	EF-55; G-55	EF-75; EG-75
Motor power [kW]	2.2	4.0	5.5	7.5
IEC motor size	90	112	132	132



# **CTV** Vertical Centrifugal Pumps

# provide reliable circulation and fluid transfer of various liquids

The CTV are a vertical, seal less centrifugal pumps made from PP, PVDF or AISI 316L stainless steel. The CTV series are single-stage pumps with the pump casing directly submerged in the liquid. It is driven by an asynchronous electric motor. They are successfully used in various applications in today's industries.

### **CTV** - plastic execution (PP or PVDF)

- >> impeller with high back vanes to avoid liquid from reaching the motor.
- motor shaft sleeve in PP or PVDF to avoid any metal in contact with the liquid - no corrosion

### **CTV** - stainless steel execution (AISI 316L)

- >> open impeller for good solids handling
- all wetted metal components made of corrosion resistant AISI 316L stainless steel

EN 10204





Certificates may vary depending on material execution of particular product.

#### **Features**



Leakage free & safe dry running



Low maintenance cost



Replacing self-priming pumps



Handling liquids with particles possible (up to Ø 6 mm)

#### **Options and special executions**



#### **Suction extension** (PP, PVDF, SS)

It is a great solution when there is a need to empty a tank or sump from a lower level than the immersion depth

A 500 mm and 1000 mm extension pipe is available as a standard.



#### Left-hand thread on pump cover (PP, PVDF)

For plastic CTV pump there is an option of a left-hand thread on the pump cover. The thread can be differed from standard one with a cut on the socket.

This way unintentional unscrewing of pump cover is avoided. This option is recommended especially when viscous liquids are pumped.



#### Strainer (PP, PVDF, SS)

A suction strainer is also a possible option where the liquid is dirty or contains solids.



#### **Optional discharge connection** (PP, PVDF, SS)

If required, the CTV pump can be delivered with optional connections on the discharge side. Flanges following ANSI and DIN standard are available. Loose or welded flange.



# **CTV** - plastic series

#### Materials, data and limits

Casing	PP or PVDF
Impeller	PP or PVDF
Casing O-ring	EPDM (for PP), FKM (for PVDF) or FEP/Silicone
Motor*	IEC standard, 3-phase, 2-pole, IP55
Temperature	PP: max 70 °C PVDF: max 100 °C
Particles	max diameter is Ø 6 mm

<sup>\*</sup>other motor options available on request

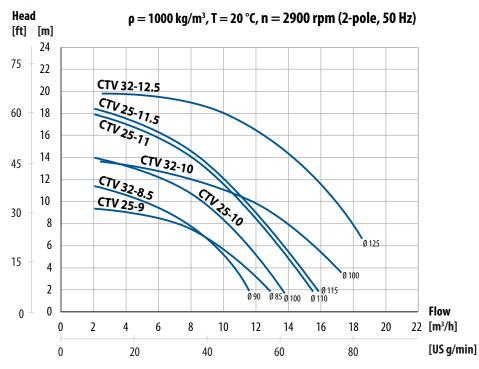
#### **Connection dimensions**

Model	BSPP (G) thread (standard)			
	Inlet	Outlet		
CTV 25-9	1 ½"	1"		
CTV 25-10	1 ½"	1"		
CTV 25-11	1 ½"	1"		
CTV 25-11.5	1 ½"	1"		
CTV 32-8.5	1 ½"	1 1⁄4"		
CTV 32-10	1 ½"	1 1⁄4"		
CTV 32-12.5	1 ½"	1 1/4"		

on request ANSI and DIN flanges

#### **Performance curves**

The performance curves are based on water.



2-pole motor	25-9; 20-9	25-10; 25-9.8	25-11; 25-9.8	25-11.5; 40-12.5-15	32-8.5	32-10	32-12.5; 40-12.5-22; 40-13.5
Motor power [kW]	0.55	0.75	1.1	1.5	1.1	1.5	2.2



# **CTV** - stainless steel series

#### Materials, data and limits

Casing	AISI 316L stainless steel
Impeller	AISI 316L stainless steel
Casing O-ring	EPDM, FKM or FEP/Silicone
Motor*	IEC standard, 3-phase, 2-pole, IP55
Temperature	max 100 °C
Particles	max diameter is Ø 6 mm

<sup>\*</sup>other motor options available on request

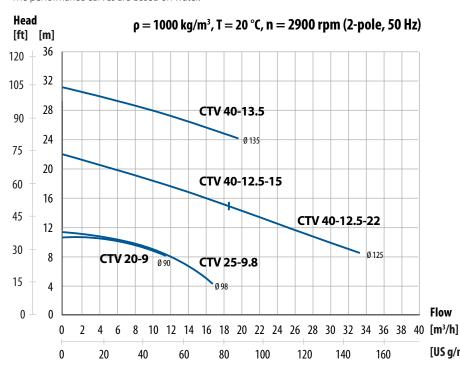
#### **Connection dimensions**

Model	BSPT (R) male thread (standard)			
	Inlet	Outlet		
CTV 20-9	1"	3/4"		
CTV 25-9.8	1 ½"	1"		
CTV 40-12.5	1 ½"	1 ½"		
CTV 40-13.5	1 ½"	1 ½"		

on request ANSI and DIN flanges

#### **Performance curves**

The performance curves are based on water.





CTV Pump code						
I. Tapflo vertical centrifugal pump	II. Pump size	III. Impeller size	IV. Pump housing material	V. Pump options VI.	Motor power VII. Motor	options
СТУ	25	- 10	Р -	2V -	07 R	

# **CTP** Plastic Mechanically Sealed Centrifugal Pumps

# unrivalled with strong acids also containing solid particles

The CTP are semi-open impeller single stage centrifugal pumps. Since there are no metal parts on the liquid side, the pumps are ideal for chemical transfer and circulation duties.

CTP pumps are available in polypropylene (CTP PP) and polyvinylidene fluoride execution (CTP PVDF).

### **CTP PP** - polypropylene execution

- >> temperature resistance up to 70 °C
- for circulation of pickling baths and degreasing processes
- >>> provides great mechanical strength

### **CTP PVDF** - polyvinylidene fluoride execution

- >> temperature resistance up to 90 °C
- for hot medias
- great mechanical properties and chemical resistance

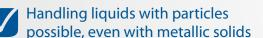




Certificates may vary depending on material execution of particular product.

### **Features**









No metal parts in contact with the liquid



Few parts, low maintenance cost, easy to handle

### **Trimmed impeller**

Impeller trimming means **reducing the outer diameter** of the impeller. This leads to the reduction of the circumferential speed inside the centrifugal pump. This operation is done **to fit the required duty point**.

Reduction of the impeller diameter provides an easy and effective way to permanently reduce both flow and head without changing the rotational speed of the motor.

The impellers can be trimmed by a maximum of **10 mm** on the diameter.





# Robust and compact design

#### **Mechanical seal**

The **spring is located on the dry side of the pump** therefore all metallic parts are protected against contact with the liquid. This means no elastic bellow is required.




#### **PP & PVDF wetted materials**

Can handle highly corrosive liquids also containing solids and metallic particles. Pumps can handle hot alkali and acids.

The version in **PP-GF** (glass fibre reinforced polypropylene) provides great mechanical strength and allows liquid temperatures **up to 70** °C.

The **PVDF** (polyvinylidene fluoride) version has superior chemical resistance and allows temperatures **up to 90 °C**.



# Chemically resistant pumps

The wetted components are non-metallic injection moulded thermoplastics enabling **excellent corrosion resistance**.

The **shaft** is **protected** by means of a plastic sleeve and nut compatible with the pump housing material.

#### **Safety drain**

The special revision hole in the back casing provides a drainage from the mechanical seal in case any leakage occurs.

This prevents the motor and shaft from getting into contact with the pumped liquid. The PVDF barb connector allows to plug a hose and reroute the liquid out of the pump.

#### Semi open impeller

Allows pumping liquids with particles up to Ø 3 mm and 10% in concentration.

A semi open impeller also improves the transfer of liquids with higher viscosity.



# **CTP PP & PVDF**

#### Materials, data and limits

Casing	PP-GF (30%) or PVDF
Back casing, Impeller	PP or PVDF
Lantern (not wetted)	PP
Mechanical seal	Rotating part: SiC or Graphite, Stationary part: SiC, Spring: Hastelloy C-276 <sup>1</sup>
O-rings	EPDM, FEP/FKM, FKM
Shaft	AISI 316L stainless steel (standard) or Hastelloy® C-276
Motor*	IEC standard, 3-phase, 2-pole, IP55
Pressure rating	PP: PN6 at 20 °C; PN2 at 70 °C PVDF: PN6 at 20 °C; PN2 at 90 °C
Temperature	PP: 0 °C - 70 °C; PVDF: 0 °C - 90 °C
Viscosity	max ~200 cSt
Particles	max diameter is Ø 3 mm and 10% in concentration

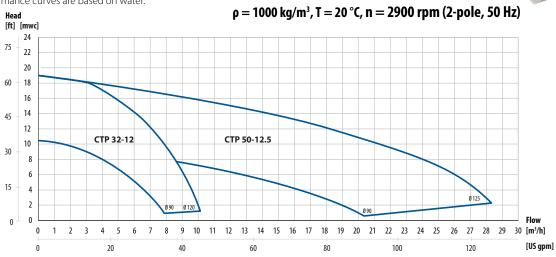
<sup>&</sup>lt;sup>1</sup>Hastelloy® C is a registered trademark of Haynes International, Inc.

#### **Connection dimensions**

Model	BSPT male thread (standard)		DIN 2633/ PN16 flange		Hose	
	Inlet	Outlet	Inlet	Outlet	Inlet	Outlet
CTP 32-12	1 1/4"	1"	DN32	DN25	Ø32	Ø25
CTP 50-12.5	2"	1 ½"	DN50	DN40	Ø50	Ø40

#### **Performance curves**

The performance curves are based on water.



2-pole motor	32-12		50-	12.5
Motor power [kW]	0.75	1.1	3.0	4.0
IEC motor size	80		100	112





<sup>\*</sup>other motor options available on request

# **CTM** Magnetic Drive Centrifugal Pumps

# work perfectly with chemically corrosive and toxic liquids

CTM is a compact close coupled pump perfect for service in little spaces like in OEM installations.

Tapflo CTM magnetic drive pumps are centrifugal pumps where the power from the motor is transmitted to the impeller by means of a magnetic coupling.

CTM pumps are designed and manufactured for transfer of chemicals and circulation in surface treatment industry.

### **CTM PP** - polypropylene execution

- >> temperature resistance up to 70 °C
- >> provides great mechanical strength

### **CTM PVDF** - polyvinylidene fluoride execution

- >> temperature resistance up to 90 °C
- superior chemical resistance





Certificates may vary depending on material execution of particular product.



Magnetic power transmission



**SUCTION** 

Seal less pump





No leakage



**Economical operation** 



Hermetic system



DISCHARGE

The power from the motor is transmitted to the impeller by means of a magnetic coupling.

A so called isolation shell between the drive magnet and the impeller magnet separates the liquid side from the drive.

**IMPELLER MAGNET ASSEMBLY** 

Driven by the drive magnet assembly

**DRIVE MAGNET ASSEMBLY** 

Connected to the motor

**ISOLATION SHELL** 

(Rear housing) separating the liquid side from the atmosphere

# **Compact but powerful**

#### Reliable design without shaft

The **impeller magnet assembly** is designed **with very powerful bushings** where a conventional crack sensitive shaft is not needed.

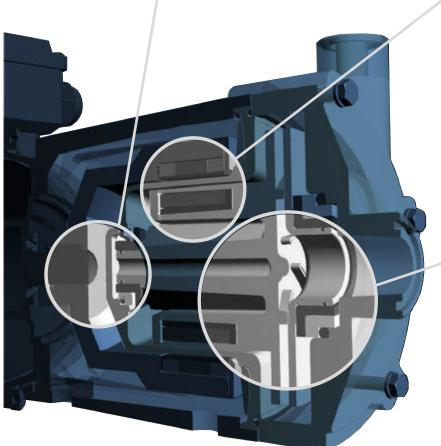
This results in a pump that has fewer parts and is very reliable in service.

#### **Powerful magnet couplings**

Our magnets in NdFeB (neodymium-iron-boron) with our unique magnet cage system have a superior strength also under demanding circumstances.

The power from the drive is transmitted **even at high temperatures** and with high specific gravity liquids.

Furthermore, the robust steel frame for the external magnet increases the magnet power and grants a gentle start-up of the pump.



#### **Non-metallic pumps**

The wetted components are non-metallic injection moulded thermoplastics enabling **excellent corrosion resistance**.

The version in **PP-GF** (glass fibre reinforced polypropylene) provides **great mechanical strength** and allows liquid **temperatures up to 70 °C**.

The **PVDF** (polyvinylidene fluoride) version has **superior chemical resistance** and allows **temperatures up to 90 °C**.

#### **Excellent performance with magnet cage system**

The magnets are encapsulated in their cage with the unique system that avoids the use of resins and glue.

This grants a safe system with better performance at high temperatures. Furthermore, the impeller is injection moulded, resulting in excellent performance and no weak points.

CTM20-7 has a semi-open impeller while models CTM25-8, CTM25-10, CTM32-12,5, CTM40-12,5 and CTM50-12,5 have closed impellers to obtain best pumping parameters.



# **CTM PP & PVDF**

#### Materials, data and limits

	20-7	25-8; 25-10; 32-12.5; 40-12.5; 50-12.5					
Casing	PP-GF (30%), PVDF						
Impeller	PP/NdFeB, PVDF/NdFeB						
O-rings:	EPDM, FKM, FEP/FKM, FFKM						
Motor*	IEC standard, 3-phase, 2-pole, IP55						
Pressure rating	PP: PN4 at 20 °C, PN2 at 70 °C PVDF: PN4 at 20 °C, PN2 at 80 °C	PP: PN6 at 20 °C; PN2 at 70 °C PVDF: PN6 at 20 °C; PN2 at 90 °C					
Tomas	PP: 0 °C - 70 °C						
Temp.	PVDF: 0 °C - 80 °C	PVDF: 0 °C - 90 °C					
Viscosity	max ~200 cSt						

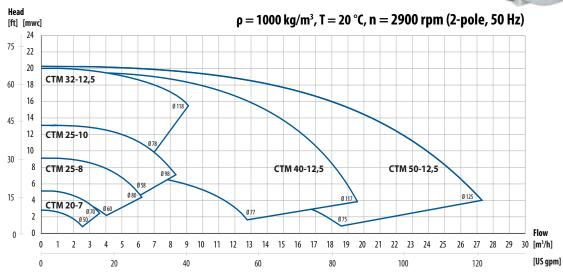
<sup>\*</sup>other motor options available on request

#### **Connection dimensions**

Model	BSPT male thread (standard)		DIN 2633/ PN16 flange		Hose		
	Inlet	Outlet	Inlet	Outlet	Inlet	Outlet	
CTM 20-7	3/4"	3/4"	-	-	-	-	
CTM 25-8	1"	1"	DN25	DN25	Ø25	Ø25	
CTM 25-10	1"	1"	DN25	DN25	Ø25	Ø25	
CTM 32-12.5	1 1/4"	1"	DN32	DN25	Ø32	Ø25	
CTM 40-12.5	1 ½"	1 1/4"	DN40	DN32	Ø40	Ø32	
CTM 50-12.5	2"	1 ½"	DN50	DN40	Ø50	Ø40	

#### **Performance curves**

The performance curves are based on water.



2-pole motor	20-7	25-8	25-10	32-12.5	4	0-12.5	50-1	12.5
Motor power [kW]	0.12	0.25	0.55	0.75 1.1	1.5	2.2	3.0	4.0
IEC motor size	56	63	71	80		90	100	112

CTM Pump code					
I. Tapflo magnetic drive centrifugal pump	II. Pump size	III. Pump housing material	IV. Pump options	V. Motor power	VI. Motor options
СТМ	25-10	P	1V	05	P



# **Mobile Pump Solutions**

# solve the problem of spread technological processes

The portability of the units allows easy movement to various locations. This means almost limitless application.

Mobile pump units are available in both hygienic and industrial designs. The great advantage is the compatibility with the majority of Tapflo centrifugal pumps range.

Moreover, it is possible to compose the trolley to your own needs by using a number of accessories such as ON-OFF switches, frequency inverters, or cable holders.

### **Hygienic Trolleys**

- >> Stainless steel polished drip tray
- Valve for drainage
- 3 sizes available



### **Industrial Trolleys**

- >> Stainless steel construction
- Compact and strong baseplate
- >> 3 sizes available



### **Special executions**



CTH Liquid Soap Dispensing Unit on M hygienic trolley



CTI mobile transferring pump on the dedicated trolley

#### **TAPFLO AB**









#### **Sweden**

Filaregatan 4 | S-442 34 Kungälv

Tel: +46 303 63390 Fax: +46 303 19916

E-mail addresses:

Commercial questions: sales@tapflo.com

Orders: order@tapflo.com

Tech support: support@tapflo.com

#### Tapflo products and services are available worldwide.

Tapflo is represented by own Tapflo Group Companies and carefully selected distributors assuring highest Tapflo service quality for our customers' convenience.

AUSTRALIA | AUSTRIA | AZERBAIJAN | BAHRAIN | BELARUS | BELGIUM | BOSNIA | BRAZIL | BULGARIA | CANADA | CHILE | CHINA | COLOMBIA | CROATIA |
CZECH REPUBLIC | DENMARK | ECUADOR | EGYPT | ESTONIA | FINLAND | FRANCE | GREECE | GEORGIA | GERMANY | HONG-KONG | HUNGARY |
ICELAND | INDIA | INDONESIA | IRELAND | ISRAEL | ITALY | JAPAN | JORDAN | KAZAKHSTAN | KUWAIT | LATVIA | LIBYA | LITHUANIA | MACEDONIA |
MALAYSIA | MEXICO | MONTENEGRO | MOROCCO | NETHERLANDS | NEW ZEALAND | NORWAY | POLAND | PORTUGAL | PHILIPPINES | QATAR |
ROMANIA | RUSSIA | SAUDI ARABIA | SERBIA | SINGAPORE | SLOVAKIA | SLOVENIA | SOUTH AFRICA | SOUTH KOREA | SPAIN | SWEDEN |
SWITZERLAND | TAIWAN | THAILAND | TURKEY | UKRAINE | UNITED ARAB EMIRATES | UNITED KINGDOM | USA | UZBEKISTAN | VIETNAM

#### **Tapflo Group Companies**

#### **Australia**

Tapflo Oceania (Pty) Ltd. Tel: +61 1800303633 sales@tapflo.com.au

#### Austria

Tapflo GmbH Tel: +43 73227292910 sales@tapflo.at

#### **Baltic States**

Tapflo SIA
Tel: +371 67472205
sales@tapflo.lv

#### **Belarus**

Tapflo LLC Tel: +375 173934609 sales@tapflo.by

#### **Belgium**

Tapflo Benelux B.V. Tel: +31 (0)850074300 info@tapflo.nl

#### **Bulgaria**

Tapflo EOOD
Tel: +359 (0)29741854
office@tapflo.bg

#### Canada

Tapflo Canada Tel: +1 5148135754 canada@tapflo.com

#### China

Tapflo (Wuxi) Pumps Co. Ltd. Tel: +86 51082417072 sales@tapflo.cn

#### Croatia

Tapflo d.o.o.
Tel: +385 914884666
sales@tapflo.hr

#### **Czech Republic**

Tapflo s.r.o. Tel: +420 513033924 tapflo@tapflo.cz

#### Denmark

Tapflo Danmark ApS Tel: +45 36454600 info@tapflo.dk

#### France

Sarl Tapflo France Tel: +33 134788240 info@tapflo.fr

#### Hungary

Tapflo Kft.
Tel: +36 30148 8551
office@tapflo.hu

#### India

Tapflo Fluid Handling India Pvt Ltd.
Tel: +91 2065000215
ac@tapflo.in

#### **Ireland**

Tapflo Ireland Ltd. Tel: +353 12011911 info@tapflo.ie

#### Italy

Tapflo Italia S.r.l.
Tel: +39 0362306528
info@tapfloitalia.com

#### Japan

Tapflo Japan K.K.
Tel: +81 362403510
tapflojp@tapflo.co.jp

#### Kazakhstan

Tapflo LLP Tel: +7 7273278347 sales@tapflo.kz

#### Netherlands

Tapflo Benelux B.V. Tel: +31 (0)850074300 info@tapflo.nl

#### **Poland**

Tapflo Sp. z o.o.
Tel: +48 585304212
info@tapflo.pl

#### **Romania**

S.C. Tapflo Rom. S.r.l. Tel: +40 213451255 sales@tapflo.ro

#### Russia

Tapflo Company LLP Tel: +7 4952321828 sales@tapflo.com.ru

#### Serbia

Tapflo d.o.o.
Tel: +381 21445808
sales@tapflo.rs

#### Slovakia

Tapflo s.r.o.
Tel: +421 911137883
tapflo@tapflo.sk

#### Slovenia

Tapflo d.o.o.
Tel: +386 68613474
sales@tapflo.hr

#### Spain

Tapflo Ibérica S.L.
Tel: +34 918093182
avives@tapfloiberica.es

#### South Africa

Tapflo (Pty) Ltd.
Tel: +27 317015255
sales@tapflo.co.za

#### Sweden

Tapflo AB
Tel: +46 (0)30314050
info@tapflo.com

#### Turkey

Tapflo Makina Ltd.
Tel: +90 2164673311
sales@tapflo.com.tr

#### **Ukraine**

Tapflo LLC
Tel: +380 442226844
sales@tapflo.ua

#### **Uzbekistan**

Tapflo Uzbekistan
Tel: +998 712370940
sales@tapflo.uz

#### **United Kingdom**

Tapflo (UK) Ltd.
Tel: +44 2380252325
sales@tapflopumps.co.uk





If your country is not listed please visit www.tapflo.com/en/contact

www.tapflo.com